


TreeSchoolers "Plants and Flowers" Word Cards - PARTS OF A PLANT (Back)



Rachel and the TreeSchoolers "Plants and Flowers" | www.treeschoolers.com | Rachel and the TreeSchoolers "Plants and Flowers" | www.treeschoolers.com

lilac

daisy





Rachel and the TreeSchoolers "Plants and Flowers" | www.treeschoolers.com

Rachel and the TreeSchoolers "Plants and Flowers" | www.treeschoolers.com

bird of paradise

lotus





Rachel and the TreeSchoolers "Plants and Flowers" | www.treeschoolers.com | Rachel and the TreeSchoolers "Plants and Flowers" | www.treeschoolers.com

TreeSchoolers "Plants and Flowers" Word Cards - FLOWERS - page 1 (Back)







Rachel and the TreeSchoolers "Plants and Flowers" | www.treeschoolers.com







Rachel and the TreeSchoolers "Plants and Flowers" | www.treeschoolers.com | Rachel and the TreeSchoolers "Plants and Flowers" | www.treeschoolers.com

sunflower

banana



Rachel and the TreeSchoolers "Plants and Flowers" | www.treeschoolers.com



Rachel and the TreeSchoolers "Plants and Flowers" | www.treeschoolers.com

MY favorite flower!

dandelion



Rachel and the TreeSchoolers "Plants and Flowers" | www.treeschoolers.com

Rachel and the TreeSchoolers "Plants and Flowers" | www.treeschoolers.con

TreeSchoolers "Plants and Flowers" Word Cards - FLOWERS - page 2 (Back)







Rachel and the TreeSchoolers "Plants and Flowers" | www.treeschoolers.com





air Finger spell "a" (hand in fist), "i" (pinky finger up), and "r" (cross fingers)

Rachel and the TreeSchoolers "Plants & Flowers" | www.treeschoolers.com





sun

First, draw an imaginary sun in the sky. Then open your fingers to show the sun's warm rays.

Rachel and the TreeSchoolers "Plants & Flowers" | www.treeschoolers.com



foodTap your fingertips to your mouth twice.




soilRub your thumbs
against your fingers

Rachel and the TreeSchoolers "Plants & Flowers" | www.treeschoolers.com



water Make a W with three fingers and tap it on your chin a couple of times.

Rachel and the TreeSchoolers "Plants & Flowers" | www.treeschoolers.con







wind

Your open hands sway from side to side to show the wind blowing.

Rachel and the TreeSchoolers "Plants & Flowers" | www.treeschoolers.com



rain

Hold your hands up and then bring them down in short, straight lines to show the rain falling.

Rachel and the TreeSchoolers "Plants & Flowers" | www.treeschoolers.com





thunder

Touch your ear like you hear the thunder. Then shake your fist to show the booming sound.

Rachel and the TreeSchoolers "Plants & Flowers" | www.treeschoolers.com



lightning

Use your finger to draw a lightning bolt in the sky.

Rachel and the TreeSchoolers "Plants & Flowers" | www.treeschoolers.com



Rachel and the TreeSchoolers "Plants & Flowers" | www.treeschoolers.com | Rachel and the TreeSchoolers "Plants & Flowers" | www.treeschoolers.com



cloudMake a C with each hand and trace the shape of a puffy cloud in the sky.

Rachel and the TreeSchoolers "Plants & Flowers" | www.treeschoolers.com



skySweep your flat hand across the sky.

Rachel and the TreeSchoolers "Plants & Flowers" | www.treeschoolers.com



work

Tap the bottom of one wrist to the top of the other wrist.

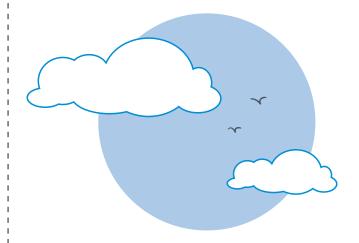
Rachel and the TreeSchoolers "Plants & Flowers" | www.treeschoolers.com



together

Face fists together and move them in a circle.

Rachel and the TreeSchoolers "Plants & Flowers" | www.treeschoolers.con



Rachel and the TreeSchoolers "Plants & Flowers" | www.treeschoolers.com



cloud

Rachel and the TreeSchoolers "Plants & Flowers" | www.treeschoolers.com



together

Rachel and the TreeSchoolers "Plants & Flowers" | www.treeschoolers.com | Rachel and the TreeSchoolers "Plants & Flowers" | www.treeschoolers.com



work